Trafford elected members Covid 19 dashboard, 14/09/2020

Confirmed Trafford Covid-19 cases

1,851

13 September 2020

Increase in total confirmed Trafford cases in past 24 hrs

16

Reporting date 12 September 2020 actual date of samples could be any time in past week Trafford registered deaths due to covid

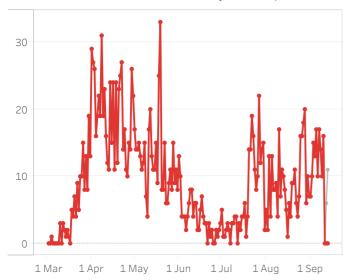
244

to week ending 28 August 2020

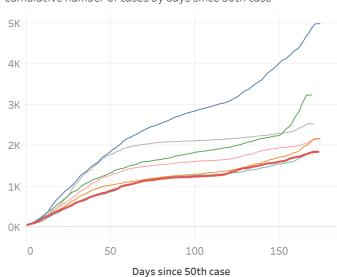
Trafford patients on clinically reviewed Shielded patients list

6,386

Number of confirmed cases in Trafford by date sample taken



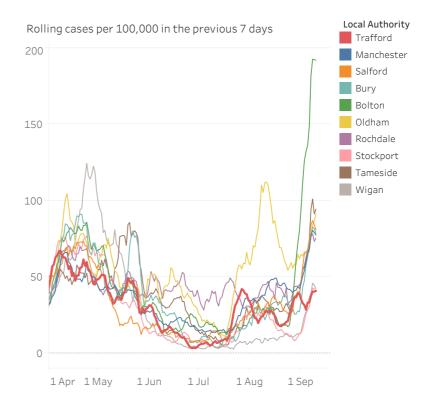
Cumulative number of cases by days since 50th case



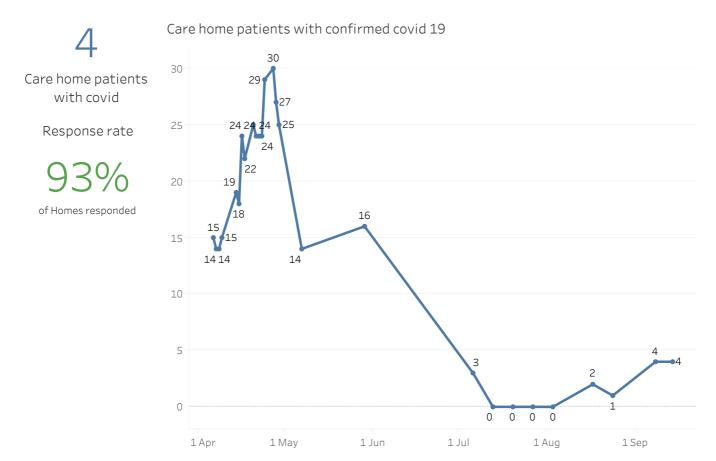
Day of test, rather than day reported. Figures for most recent days will be understated as test results haven't yet been received & reported. Grey line is an estimate of true numbers.

Cases per 100,000 population over the previous 7 days As at 11 September 2020

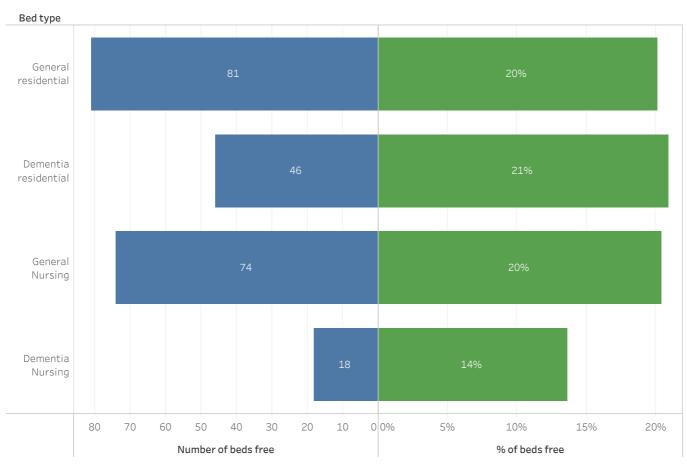
Local Authority	GM Cases per 100,000	Past week cases per 100,000
Bolton	72.0	192.7
Bury	72.0	79.6
Manchester	72.0	79.0
Oldham	72.0	96.2
Rochdale	72.0	76.4
Salford	72.0	81.5
Stockport	72.0	42.6
Tameside	72.0	97.6
Trafford	72.0	40.9
Wigan	72.0	42.3



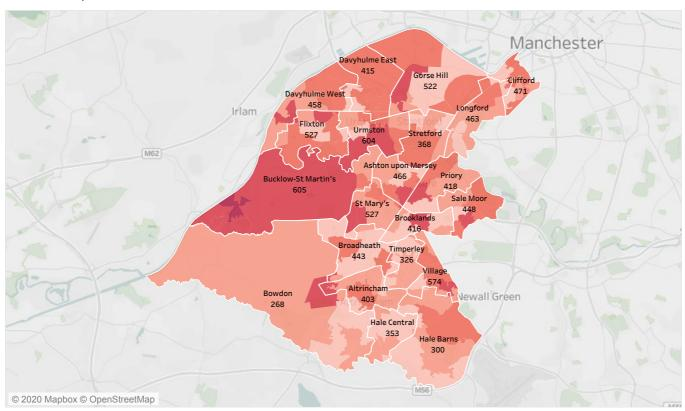
Care Home Tracker



Beds free in open homes in trafford



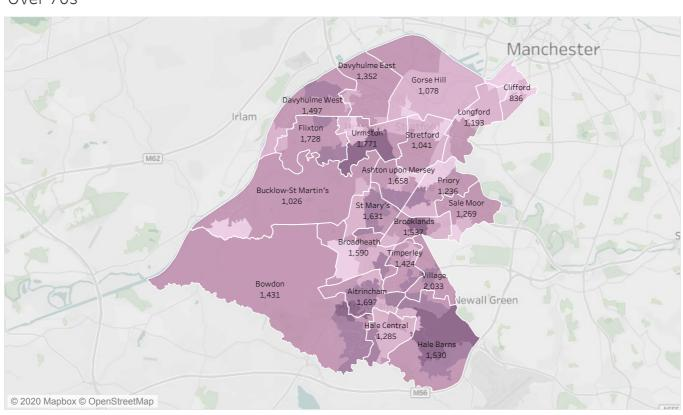
Shielded patient locations



Note, location data on the map above comes from the unvalidated national shielded list, and so won't entirely match to our clinically reviewed local shielded list.



Over 70s

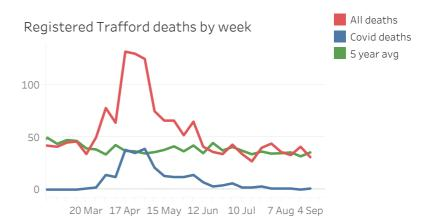


Trafford Registered Deaths

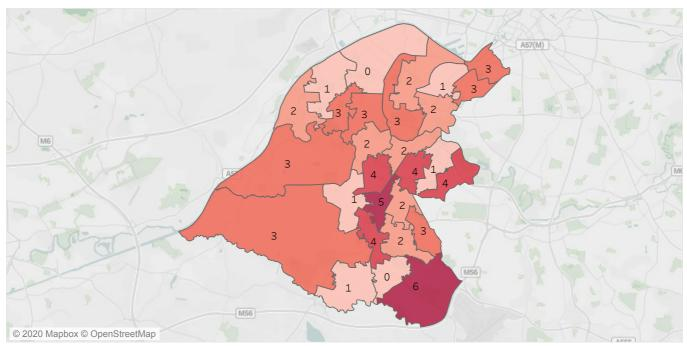
244

registered deaths due to covid to week ending 28 August 2020 1,468

registered deaths all causes 1 Mar 2020 to 28 August 2020

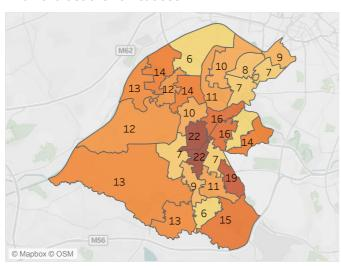


Trafford registered covid deaths

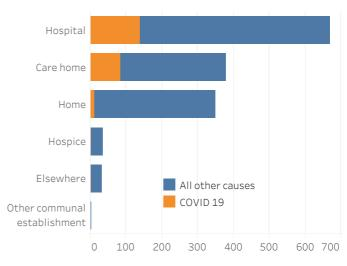


Note - Figures for areas within Local Authorities are released less frequently, so mapped data may be older than the overall Trafford figure. To preserve anonymity the ONS intentionally allocates a small number of deaths to neighbouring areas.

Trafford deaths - all causes



Place of death



Trafford Community response



Total calls last week week commencing

490 in previous week 17,413 all time



Referrals to hubs last week

week commencing 7 September 2020



all time



CAB line referrals to Trafford assist last week

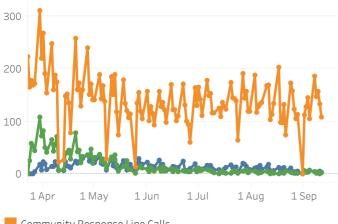
week commencing 7 September 2020

Food award applications processed

Food vouchers issued

Food parcel referrals

Community response calls and referrals

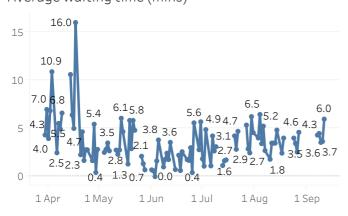


Community Response Line Calls

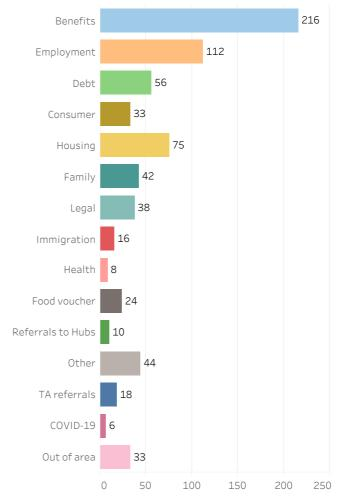
Referrals to Hubs

TA referrals

Average waiting time (mins)



Reasons for calls in the past week (week commencing 7 September 2020)



Domestic Abuse

IDVA



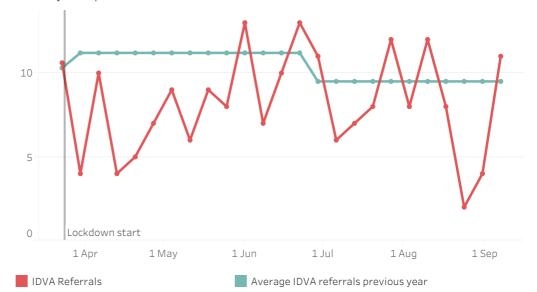
IDVA referrals

11

Week of 7 September 2020

↑ 16% on same period
in previous year

Weekly Independent domestic violence advisor referrals



TDAS



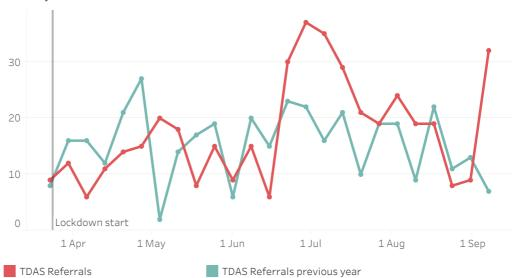
TDAS referrals

32

Week of 7 September 2020

↑ 357% on same period
in previous year

Weekly Trafford Domesic Abuse Services referrals



Website traffic



Visits

238

Week of 7 September 2020

↑ 79% on pre-lookdown

traffic

Weekly Website traffic



First response



Contacts

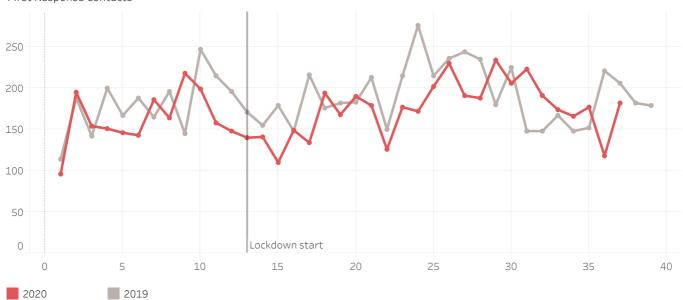
182

Week commencing 7 September 2020 23 went to referral **DV Contacts**

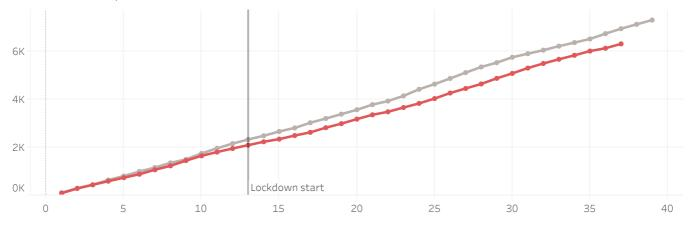
15

Week commencing 7 September 2020 went to referral

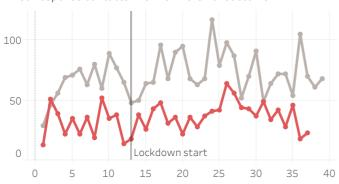
First Response Contacts



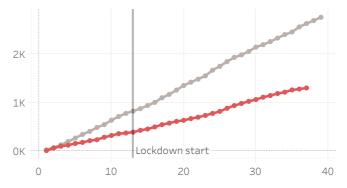
Cumulative First Response Contacts



First Response contacts with new referral outcome

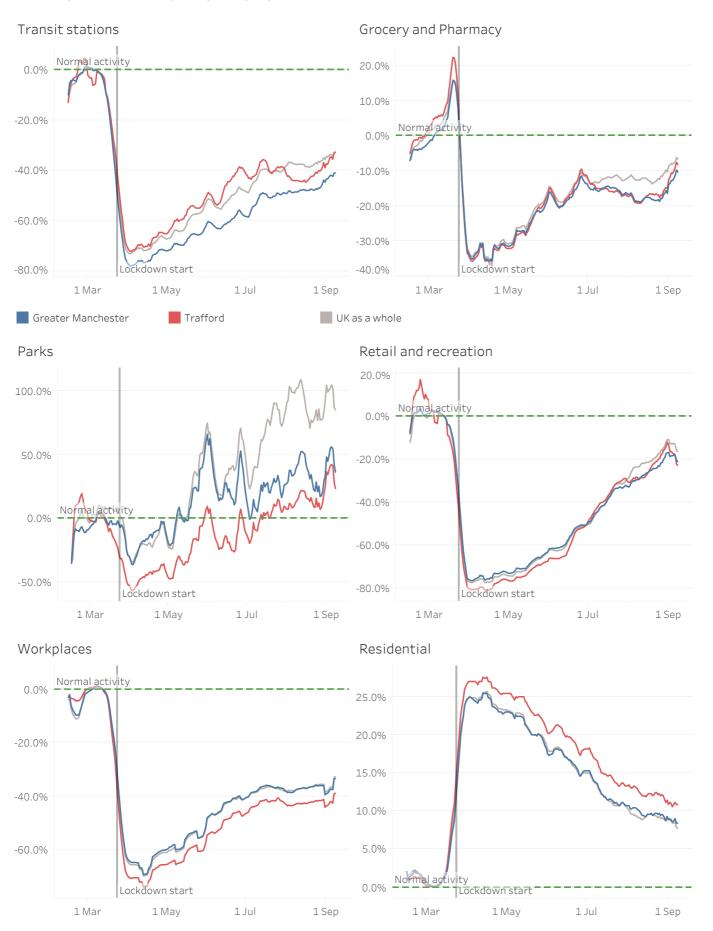


Cumulative contacts with new referral outcome



Mobility trends

From Google's data - seven day rolling average figures



Business Grants - accurate as at 4 September 2020

Total grants paid

99% of eligible businesses Total value paid £43,395,000

Scheme 1 Grants paid

99% of eligible businesses

Total value paid £26,840,000

Scheme 2B

Scheme 2a Grants paid

(Retail, hospitality & leisure ≤£15k) 97% of eligible businesses

Total value paid

£3,180,000

Scheme 2b Grants paid

(Retail, hospitality & leisure >£15k) 99% of eligible businesses

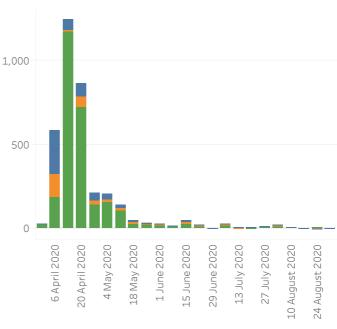
Total value paid

£13,375,000

Cumulative percentage paid

100% 80% 60% 40% 20% 0% 6 April 2020 20 April 2020 4 May 2020 27 July 2020 10 August 2020 24 August 2020 18 May 2020 15 June 2020 1 June 2020 29 June 2020 13 July 2020

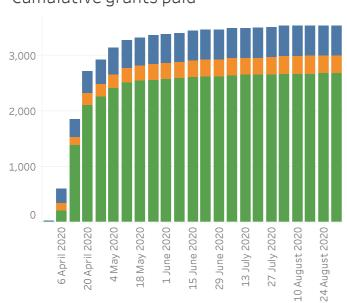
Number of grants paid by week



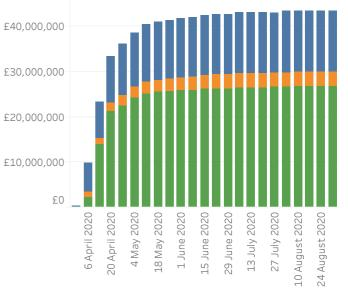
Cumulative grants paid

Scheme 2A

Scheme 1

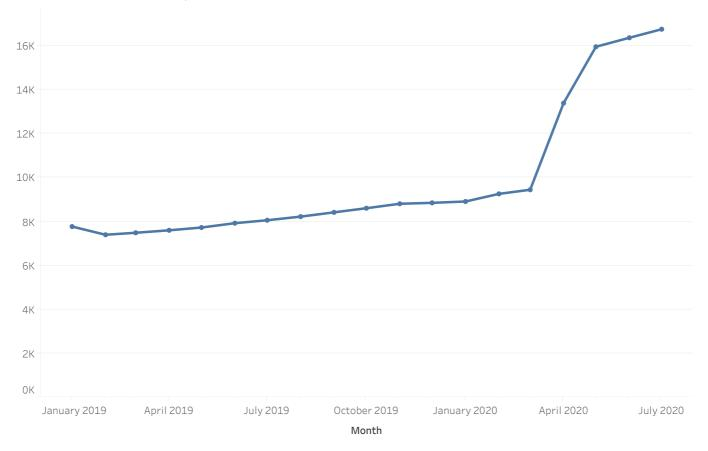


Cumulative amount paid



Universal credit

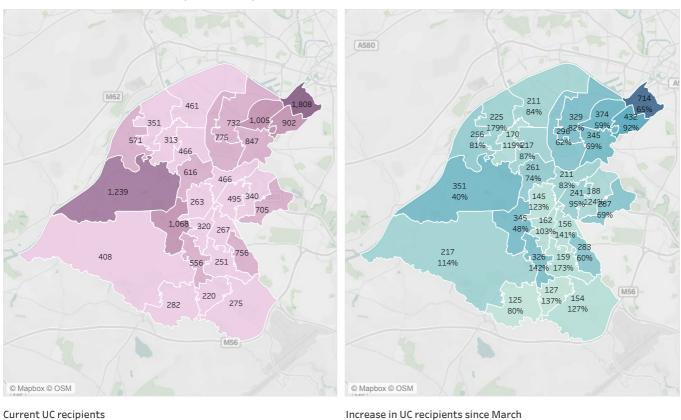
Trafford residents in receipt of universal credit



Universal credit claimants by area - July 2020

220

Increase in claimants since March 2020



1,808

125

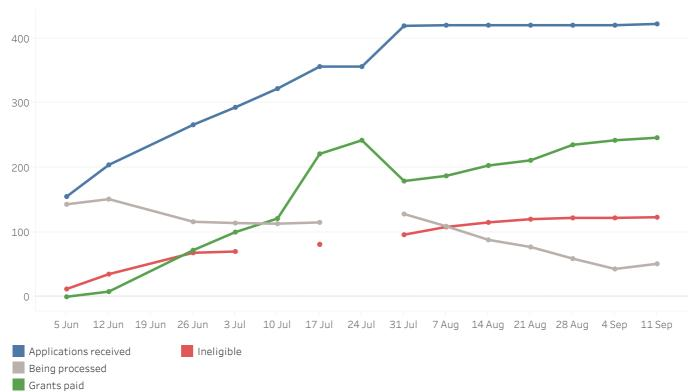
Discretionary Grant

Data correct as at 11 September 2020



246
grants paid
£1,816,637
total value of grants paid

Discretionary grant applications and outcomes



Cumulative value of grants paid

